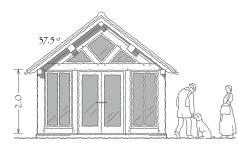
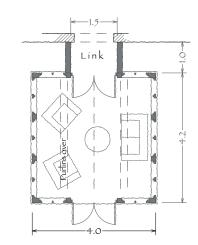


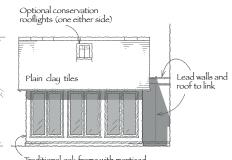


THE WYLDE



Elevations





Traditional oak frame with morticed, tenoned and pegged joints

OPTIONS:

- Additional roof lightsAdditional external doors
- Slate, tile etc.
- Solid panels

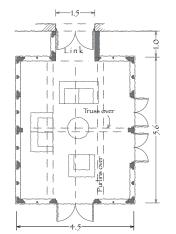
NB link structure, labour, foundations, roofing, glazing, joinery & fitting out by others








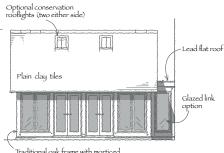






VOWCHURCH

ELEVATIONS



Traditional oak frame with morticed, tenoned and pegged joints

OPTIONS:

- Internal cruck frame
 Additional roof lights
 Additional external doors
 Solid panels

NB link structure, labour, foundations, roofing, glazing, joinery & fitting out by others

